Paul Jadin CEO/Secretary











Let's Talk Business.







Classes of Unemployed

- 1. Legitimately unavailable
- 2. Actively seeking in field
- 3. Actively seeking any job
- 4. Happily unemployed
- 5. Hopeless unemployed



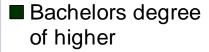
Work Search Requirements for Unemployment Benefit Claimants in 2011			
Claimants with a Work Search Waiver	257,300	53.3%	
Claimants Required to Complete Work Search	225,868	46.7%	
Total Number of Claimants	483,168	100.0%	

Work Search Waivers			
Subject to Recall by Employer	181,316	70.5%	
Still Working but Less Hours/Pay	43,011	16.7%	
Obtaining Work through Union Hall	21,258	8.3%	
Participating in Approved Training	8,800	3.4%	
Hired/Begin Work within Four Weeks	2,915	1.1%	
Total Number of Claimants with Work Search Waiver	257,300	100.0%	

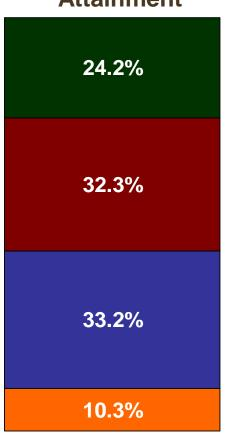


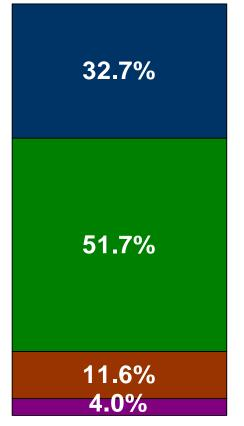
Educational Attainment

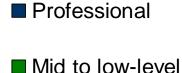


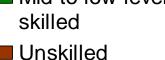


- Some college of associate's degree
- High school diploma
- Less than high school diploma







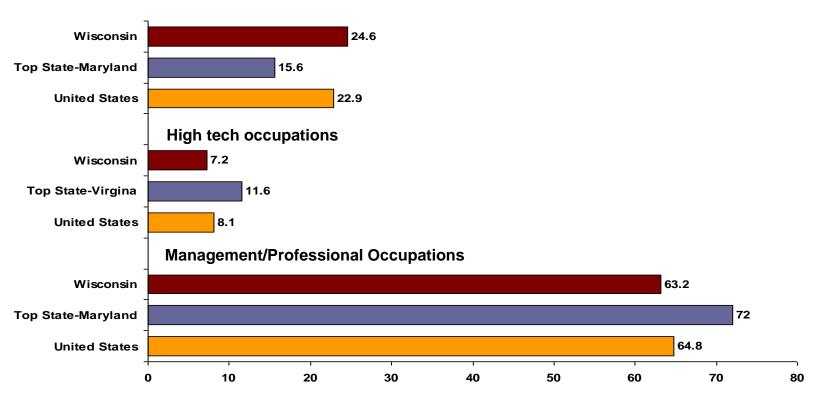


■ Other



Percentages of College Educated Workers in the Workforce

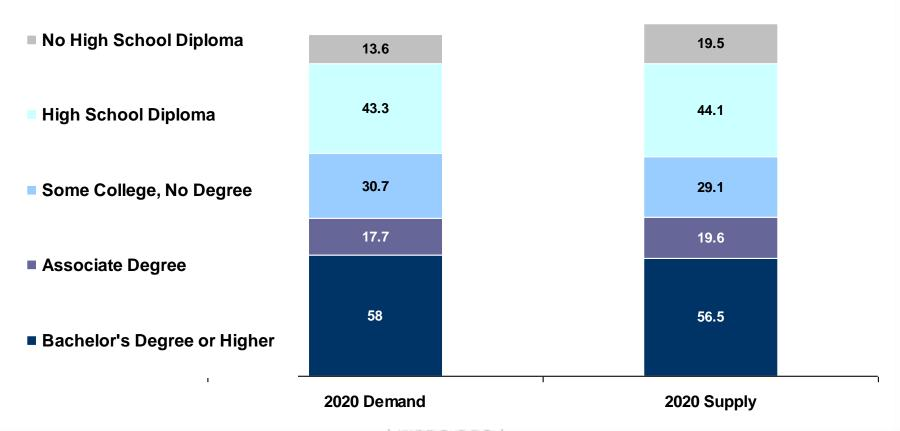
Percent of workers earning low wages



WEDC.ORG



Demand vs. Supply – 2020 Projections (High-growth demand scenario)

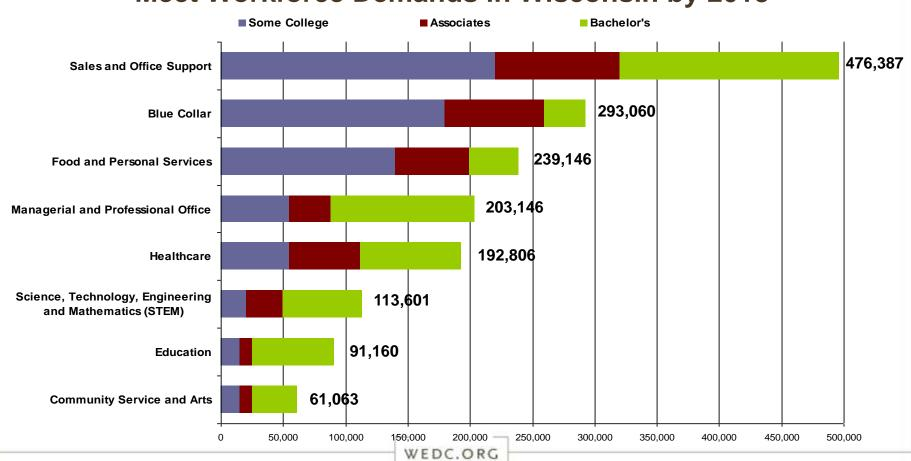


WEDC.ORG

Source: U.S. Bureau of Labor Statistics



Estimated Number of Undergraduate Credentials Needed to Meet Workforce Demands in Wisconsin by 2018





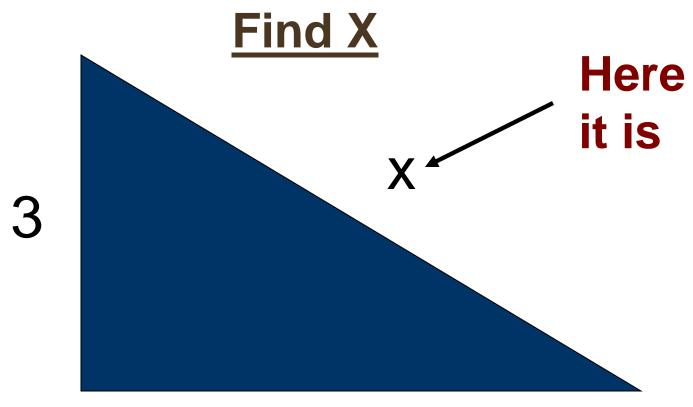
Find X

3

4

WEDC.ORG



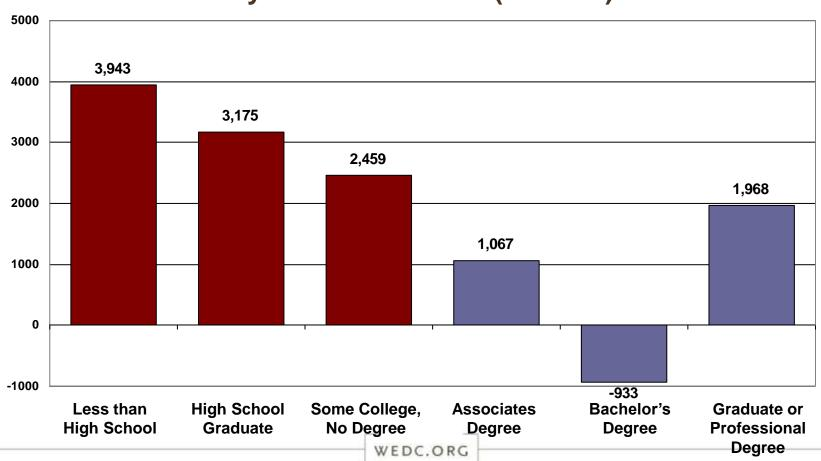


4

WEDC.ORG



Average Annual Net Migration of 22-64 Year Olds by Education Level (2005-09)





Thank You